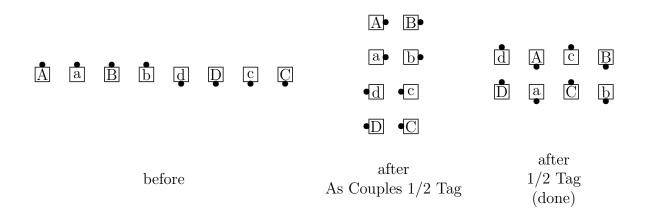
# Echo $\{any \text{ Concept}\}\ \{anything\} - [C3B]$

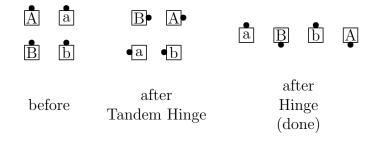
Geo Jedlicka year?

- 1. Do  $\{any \text{ Concept}\}\ \{anything\}; \text{ then}$
- 2. do  $\{anything\}$ .

## Echo As Couples 1/2 Tag:

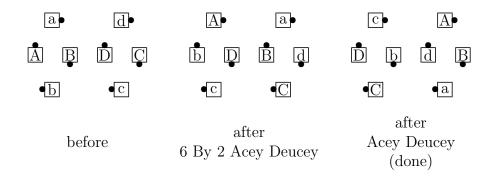


### Echo Tandem Hinge:




## Echo {any Concept} {anything} (con't.) — [C3B]

### Echo 6 By 2 Acey Deucey:



#### Echo Tandem Twosome Cast Off 3/4:



#### Notes:

- Do the entire call without the word Echo; then do the call again without the word Echo and without the first Concept.
  - For example, Echo Cross Concentric Spin The Top is a Cross Concentric Spin The Top followed by a Spin The Top (the concept Cross Concentric was removed, not the word Cross).
- Be careful to remove only the first Concept. For example, take L-H Columns and do a Split Phantom Column Circulate Twice. From this formation, consider an Echo Split Phantom Columns *Tandem* Spin The Top. It would be a Split Phantom Columns *Tandem* Spin The Top, followed by a *Tandem* Spin The Top.

## Echo {any Concept} {anything} (con't.) — [C3B]

• Used with parts-related Concepts, Echo can quickly get difficult.

CONTRAST THE FOLLOWING (from R-H Columns):

- Echo Tandem 1/4 Thru:
  - 1. Tandem 1/4 Thru
  - 2. 1/4 Thru.
- Echo Initially Tandem 1/4 Thru:
  - 1. Initially Tandem 1/4 Thru;
  - 2. 1/4 Thru.

Yes, the above case could be ambiguous, and could be dependent upon the caller's delivery, you might be tempted to just remove Initially. Since Initially requires a following concept, we believe you should remove both Initially and the following concept. This is similar to the Echo Cross Concentric situation mentioned previously.

- Initially Echo Tandem 1/4 Thru:
  - 1. Echo Tandem Right Arm Turn 1/4 (Tandem Right Arm Turn 1/4 then Right Arm Turn 1/4);
  - 2. (Centers) Left Arm Turn 1/2.

Suggestion for callers: Do not use Echo with parts-related concepts at C3B. Only use at C4, and then only sparingly.

### CONTRAST THE FOLLOWING:

The following extensions of Echo are used at C4:

## **Double Echo** Concept1 Concept2 {anything} [C4]:

- Do the following:
  - 1. Concept1 Concept2 {anything}; then
  - 2. Concept2 {anything}; then
  - $3. \{anything\}.$
- For example, from R-H Columns after everyone does a Squeeze: **Double Echo Split Phantom Columns Tandem Scoot Back**: Split Phantom Columns Tandem Scoot Back; Tandem Scoot Back; Scoot Back.

## Echo {any Concept} {anything} (con't.) — [C3B]

**Triple Echo** Concept1 Concept2 Concept3 {anything} [C4]:

- Do the following:
  - 1. Concept1 Concept2 Concept3 {anything}; then
  - 2. Concept2 Concept3 {anything}; then
  - 3.  $Concept3 \{anything\}; then$
  - $4. \{anything\}.$

Quadruple Echo Concept1 Concept2 Concept3 Concept4 {anything} [C4]:

- Do the following:
  - 1. Concept1 Concept2 Concept3 Concept4 {anything}; then
  - 2. Concept2 Concept3 Concept4 {anything}; then
  - 3. Concept3 Concept4 {anything}; then
  - 4. Concept4 { anything}; then { anything}.

Reverse Echo { any CONCEPT} { anything} [C4]:

- Do the following:
  - 1. Do  $\{anything\}$ ;
  - 2. then do  $\{any \text{ Concept}\} \{anything\}$ .
- For example, from a Tidal Wave, **Reverse Echo Tandem Spin The Top**: Spin The Top; Tandem Spin The Top.